Crash course – Petri nets General definitions Coverability

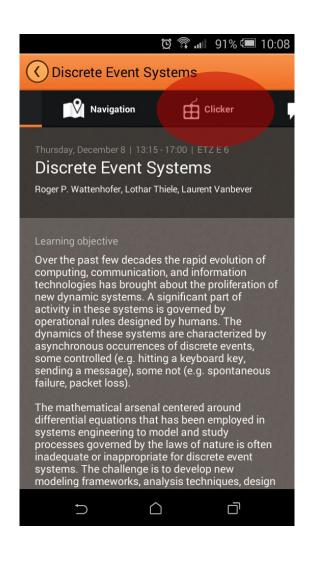
Exercise session - 06.12.2016

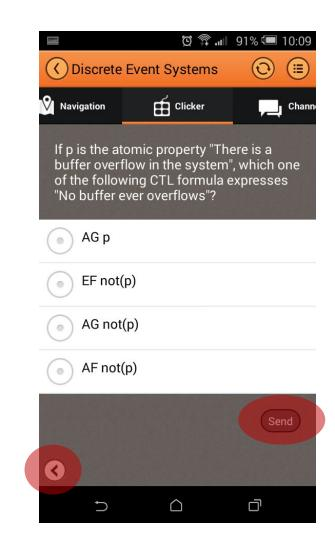
Zhongnan Qu

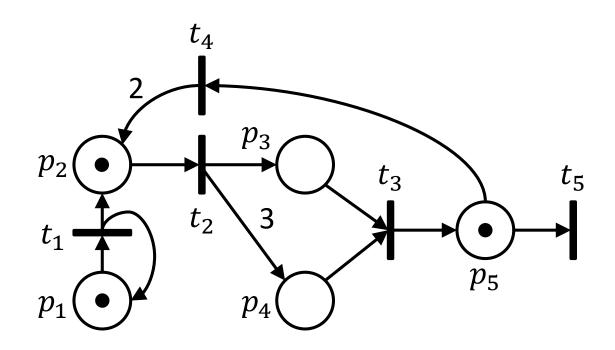


Clicker time!





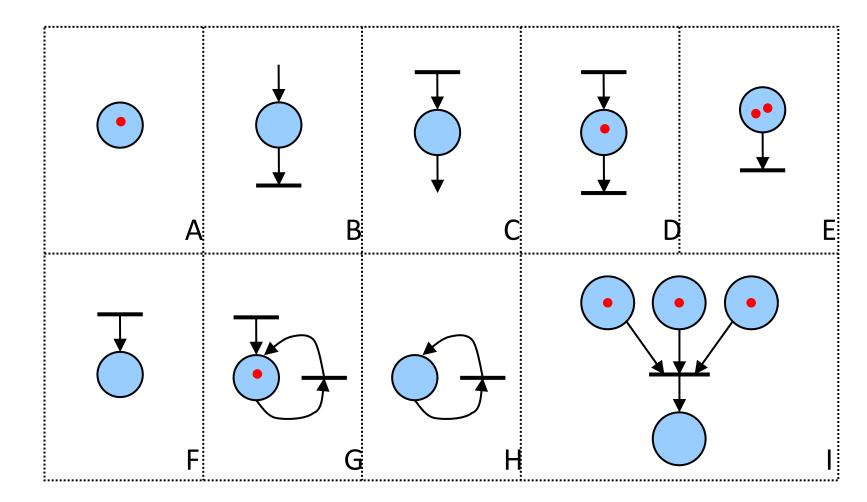




- The marking (2,3,0,0,0) is reachable.
- The marking (1,0,1,3,0) is reachable.
- The marking (1,2,0,1,0) is reachable.
- The firing sequence (t2, t1, t4, t3, t5, t1, t4) is valid.

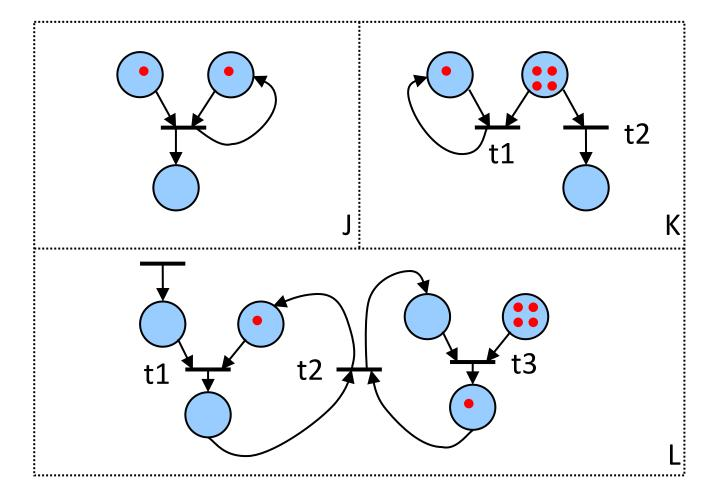
Basic Petri net syntax

- Is it a valid Petri Net?
- Which transitions are activated?
- What is the marking after firing?



Basic Petri net syntax

- Is it a valid Petri Net?
- Which transitions are activated?
- What is the marking after firing?



Basic definitions

- State ⇔ Marking (Do not confuse states and places !!!)
- Pre and Post sets for transitions : Pre set: •t := {p | (p, t) ∈ F}
 Post set: t• := {p | (t, p) ∈ F}, (likewise for places)
- Upstream W^- and Downstream W^+ incidence matrices:

Transitions

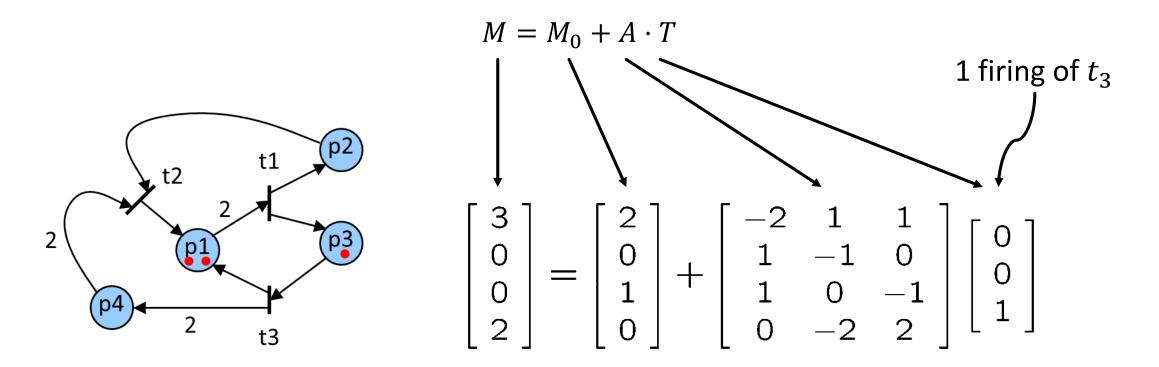
$$W^{-} = \begin{bmatrix} & \cdots & \\ \vdots & \ddots & \vdots \\ & \cdots & \end{bmatrix} \xrightarrow{} \text{Places} , W^{-}(i,j) = \begin{cases} w & \text{if } p_i \in \bullet t_j \text{ and has weight } w \\ 0 & \text{otherwise} \end{cases}$$

Incidence matrix:
$$A = W^+ - W^-$$

Basic definitions

Token game

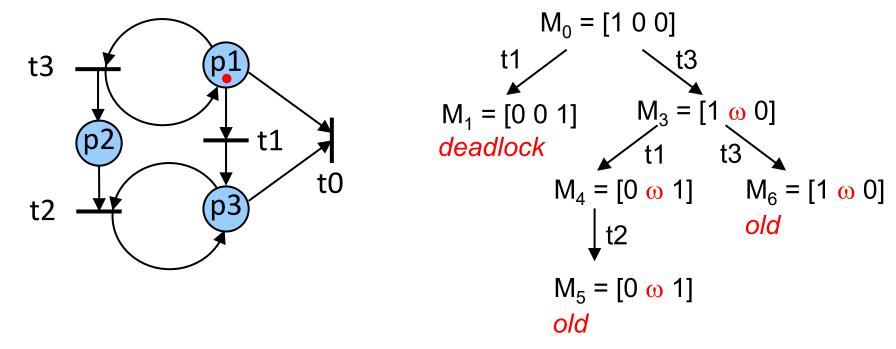
From a marking M_0 , for a firing sequence vector T, the marking obtained is



BEWARE ! All firing sequences are not necessary allowed by the net...

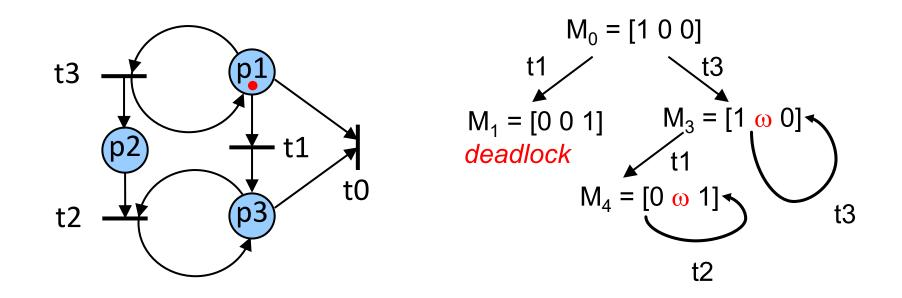
Coverability Tree

- **Question:** What token distributions are reachable?
- Problem: There might be infinitely many reachable markings, but we must avoid an infinite tree.
- **Solution:** Introduce a special symbol **ω** to denote an arbitrary number of tokens:



Coverability Graph -> Merge nodes

- **Question:** What token distributions are reachable?
- Problem: There might be infinitely many reachable markings, but we must avoid an infinite tree.
- **Solution:** Introduce a special symbol ω to denote an arbitrary number of tokens:



Crash course – Petri nets General definitions Coverability

Your turn to work!



1 Structural Properties of Petri Nets and Token Game

a)
$$\bullet t_5 = \{p_5, p_9\}, \quad t_5 \bullet = \{p_6\}$$

 $\bullet t_8 = \{p_8\}, \quad t_8 \bullet = \{p_{10}, p_5\}$
 $\bullet p_3 = \{t_2\}, \quad p_3 \bullet = \{t_3\}$

 t_3

 t_8

 p_{10}

 p_3

 p_1

 p_7

.

 p_5

 t_4

 t_7

 p_4

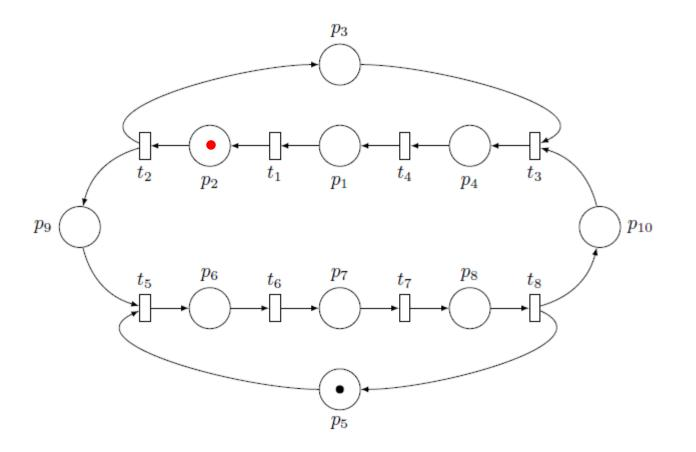
 p_8

1 Structural Properties of Petri Nets and Token Game

a)
$$\bullet t_5 = \{p_5, p_9\}, \quad t_5 \bullet = \{p_6\}$$

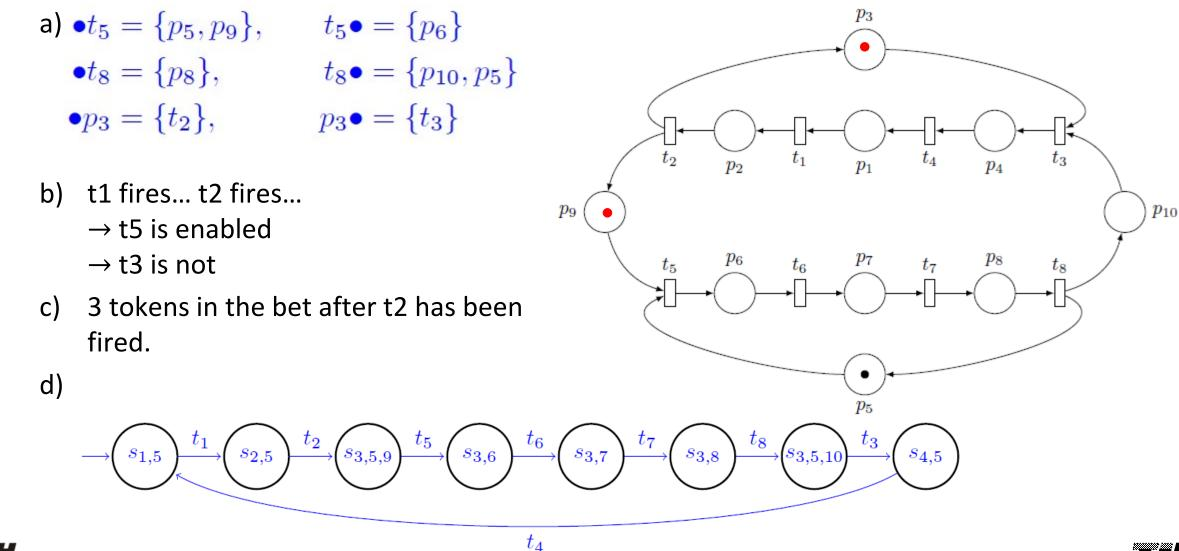
 $\bullet t_8 = \{p_8\}, \quad t_8 \bullet = \{p_{10}, p_5\}$
 $\bullet p_3 = \{t_2\}, \quad p_3 \bullet = \{t_3\}$

b) T1 fires...





1 Structural Properties of Petri Nets and Token Game

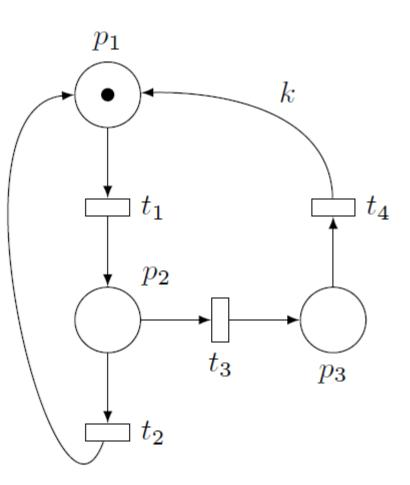


Technische Informatik und Kommunika

Computer Engineering and Networks

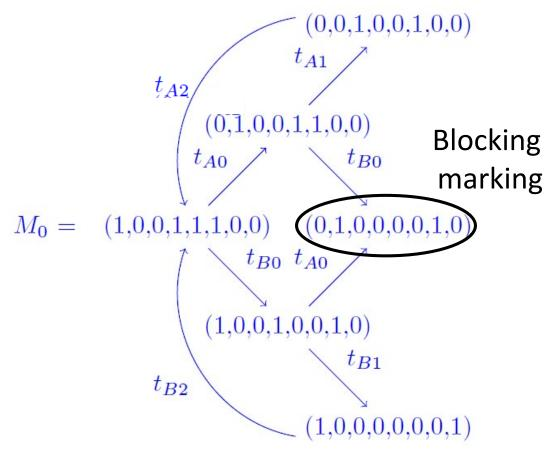
2 Basic Properties of Petri Nets

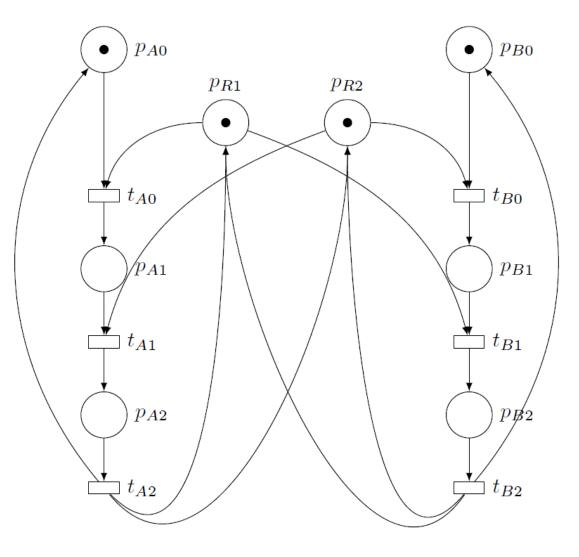
- Bounded for any $k \leq 1$
- Deadlock-free if $k \ge 1$



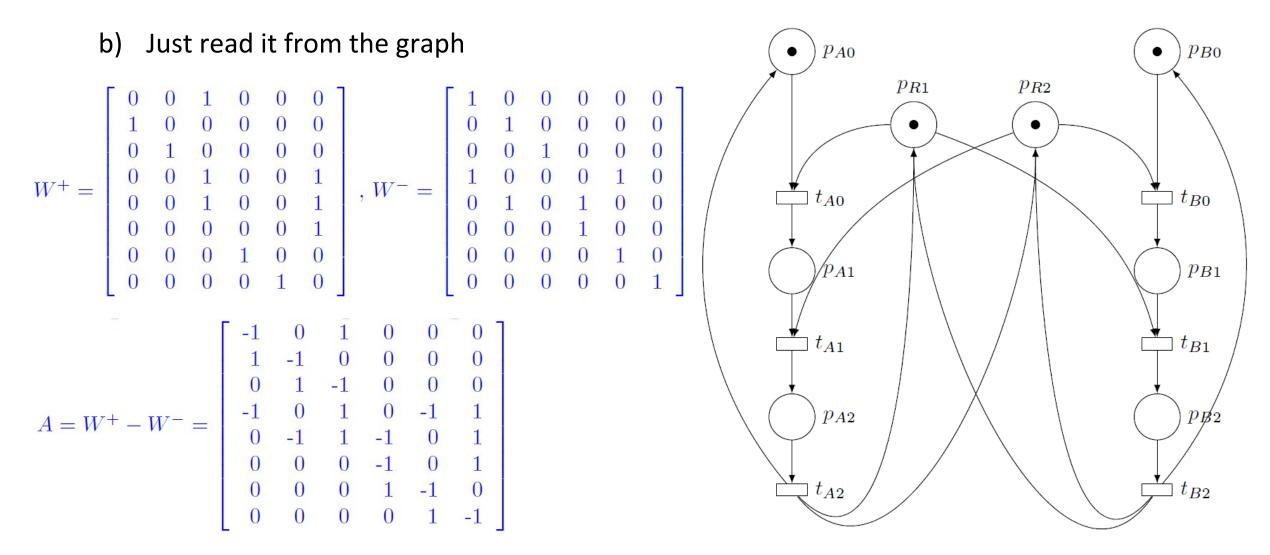


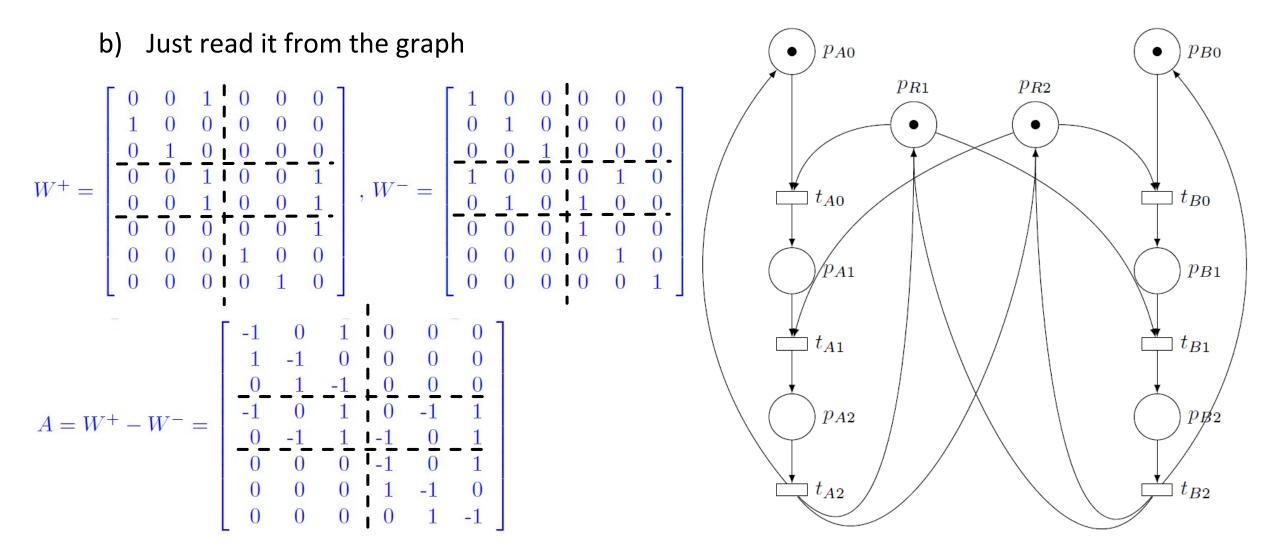
a) Example of blocking sequence: $t_{A0}t_{B0}$



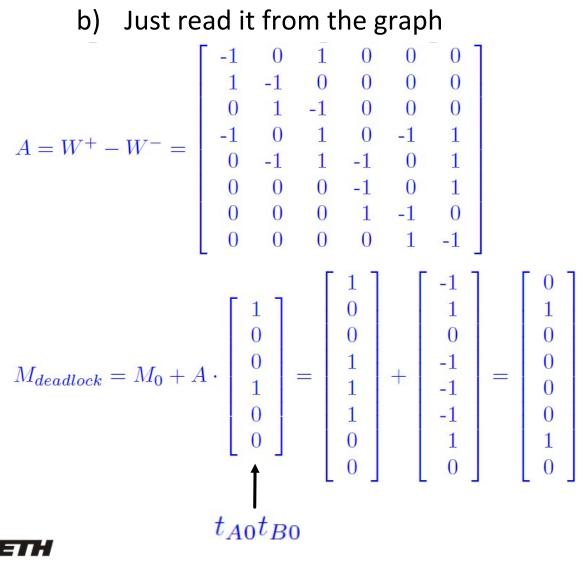


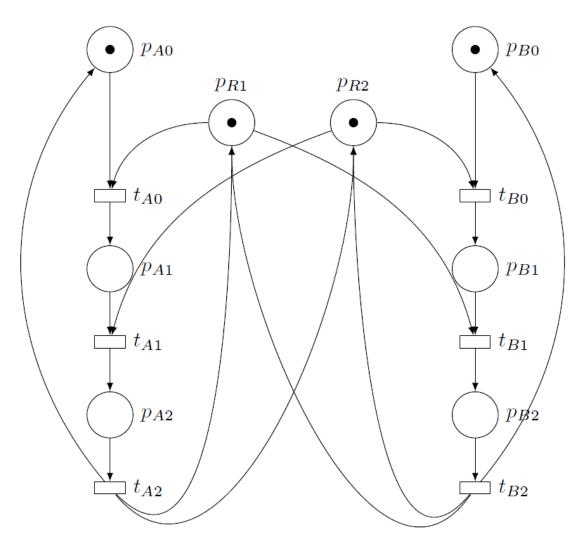




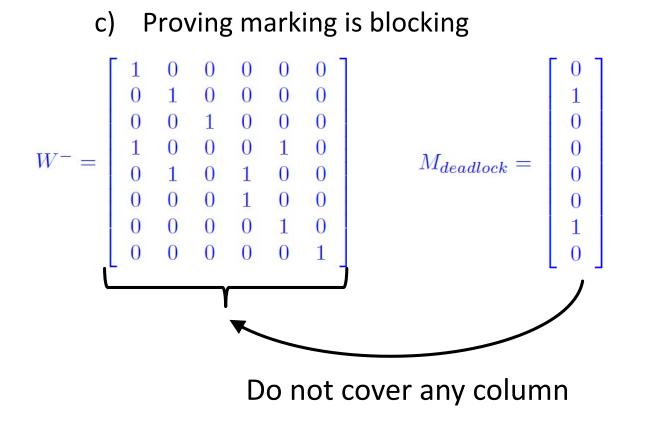


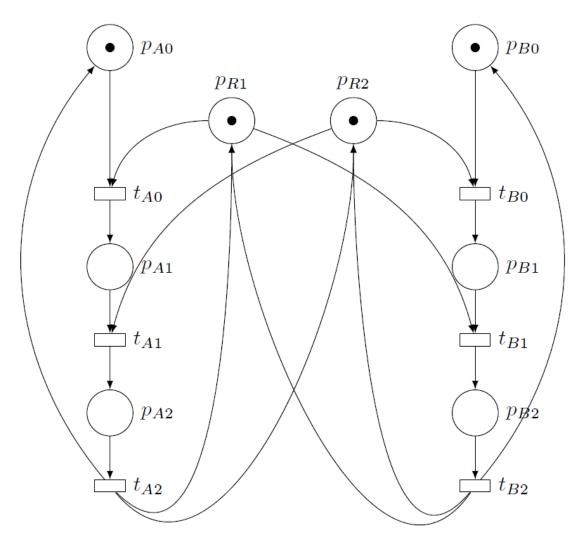






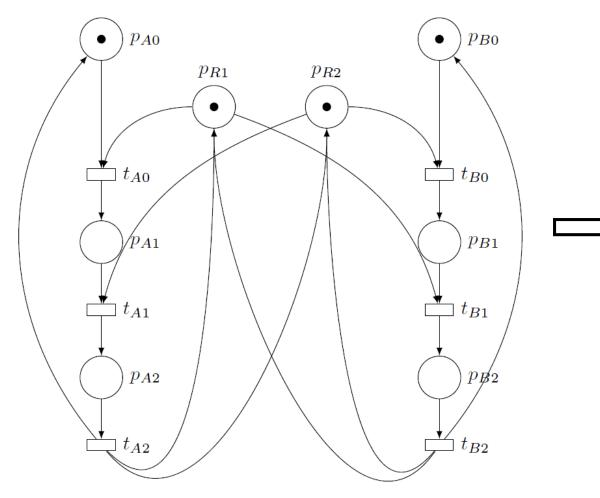


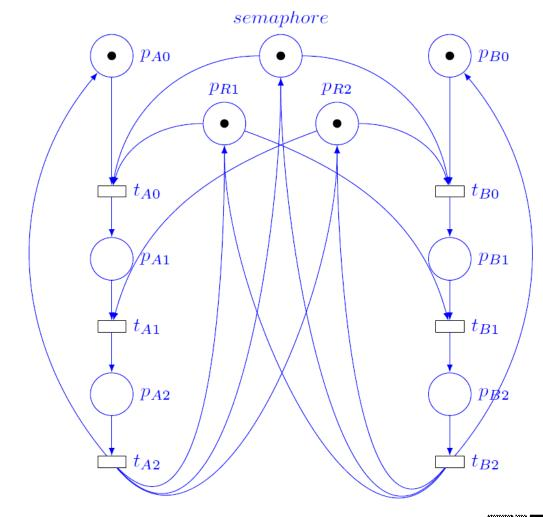




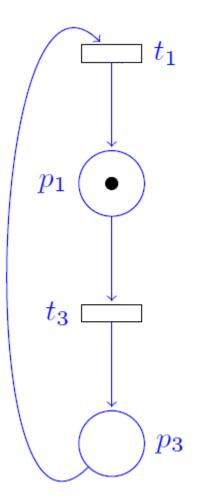


d) Correct by adding a semaphore



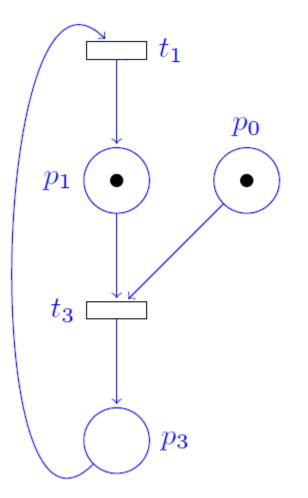


- a) Derive the net from the specification
- 1. One process executes its program.





- a) Derive the net from the specification
- 1. One process executes its program.
- 2. In order to enter the critical section, the mutex value must be 1 (i.e. the mutex is available).



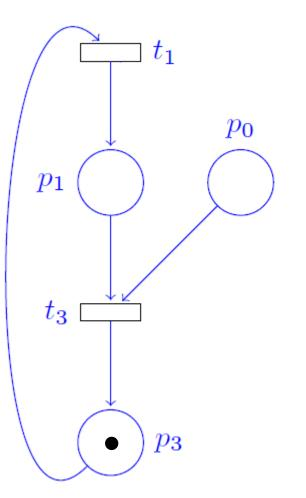


a) Derive the net from the specification

1. One process executes its program.

2. In order to enter the critical section, the mutex value must be 1 (i.e. the mutex is available).

3. If this is the case, the process sets the mutex to 0 and executes its critical section.



a) Derive the net from the specification

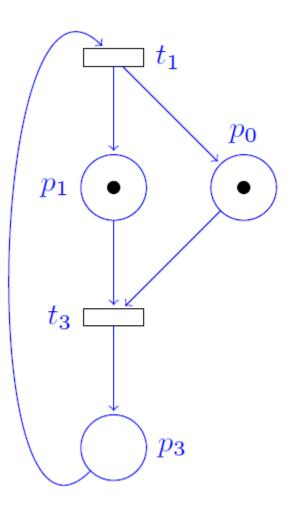
1. One process executes its program.

2. In order to enter the critical section, the mutex value must be 1 (i.e. the mutex is available).

3. If this is the case, the process sets the mutex to 0 and executes its critical section.

4. When it is done, it resets the mutex to 1 and enters an uncritical section.

5. It loops back to start.





a) Derive the net from the specification

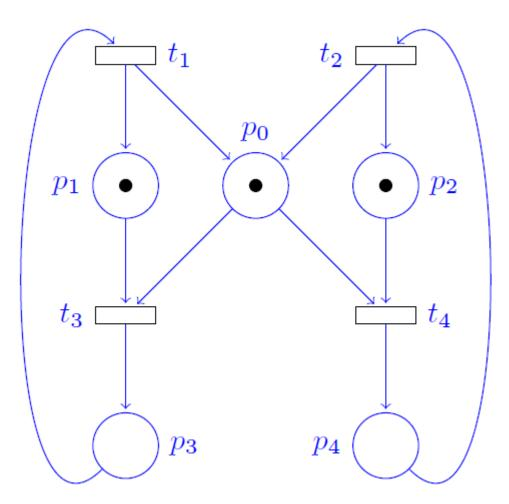
1. One process executes its program.

2. In order to enter the critical section, the mutex value must be 1 (i.e. the mutex is available).

3. If this is the case, the process sets the mutex to 0 and executes its critical section.

4. When it is done, it resets the mutex to 1 and enters an uncritical section.

5. It loops back to start.



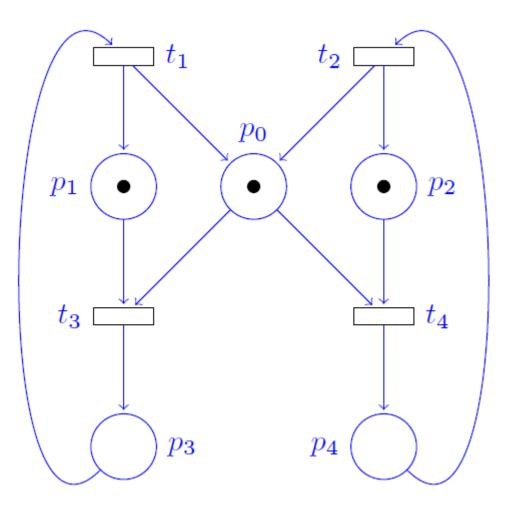


b) How to avoid starvation ?

Add a semaphore/resource kind of place

- \rightarrow Consumed by one process
- \rightarrow Generated by the other process
- To avoid starvation in both direction, you need two of such places

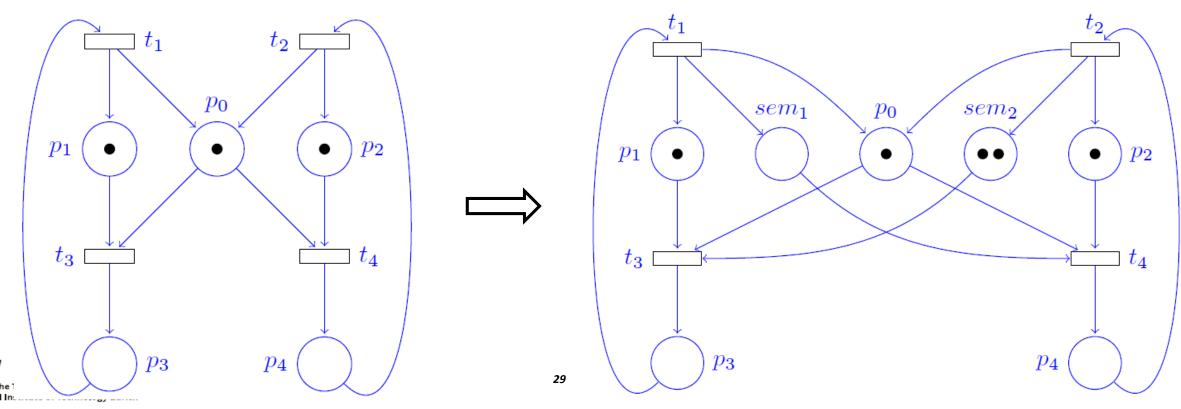
The total number of tokens in those places in the maximal number of possible execution in a row.



b) How to avoid starvation ?

? Add a semaphore/resource kind of place

→ Consumed by one process → Generated by the other process To avoid starvation in both direction, you need two of such places The total number of tokens in those places in the maximal number of possible execution in a row.



c) What's the problem with this?

 \rightarrow If B does not executes anymore, A is forced to stop as well. And vice versa.

What would you propose as specification?

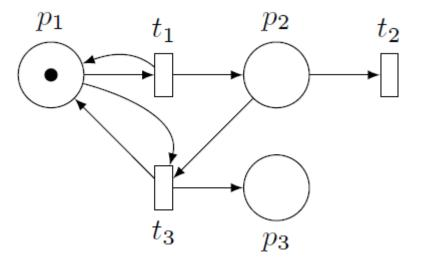
For example:

- \rightarrow "If both processes want to access the resource, they get it in turns."
- d) Bonus Try to implement this specification in your Petri Net...



a) Coverability tree

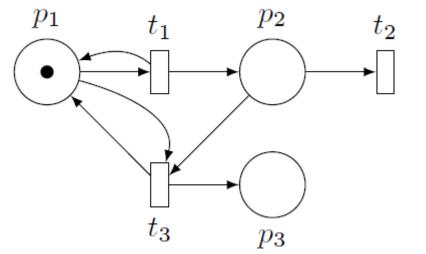
 $M_0 = (1,0,0)$





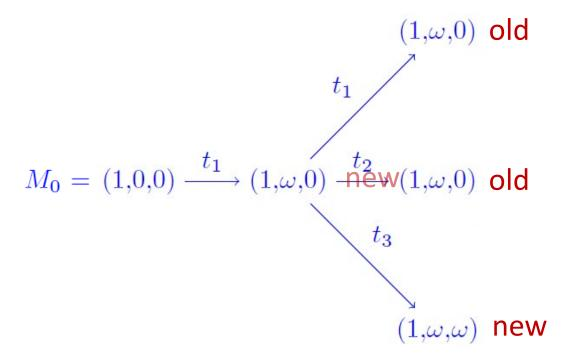
a) Coverability tree

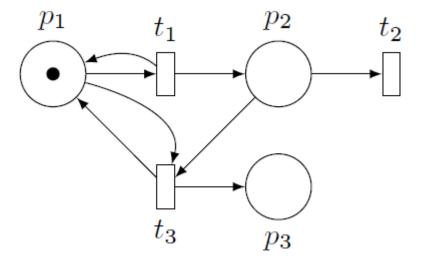
$$M_{0} = (1,0,0) \xrightarrow{t_{1}} (1,\omega,0)$$
 new





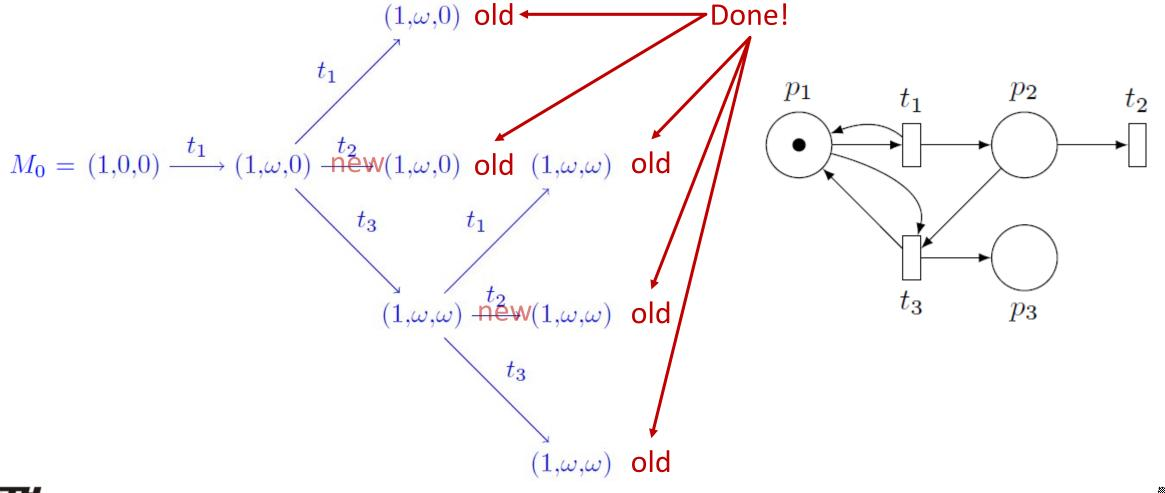
a) Coverability tree







a) Coverability tree

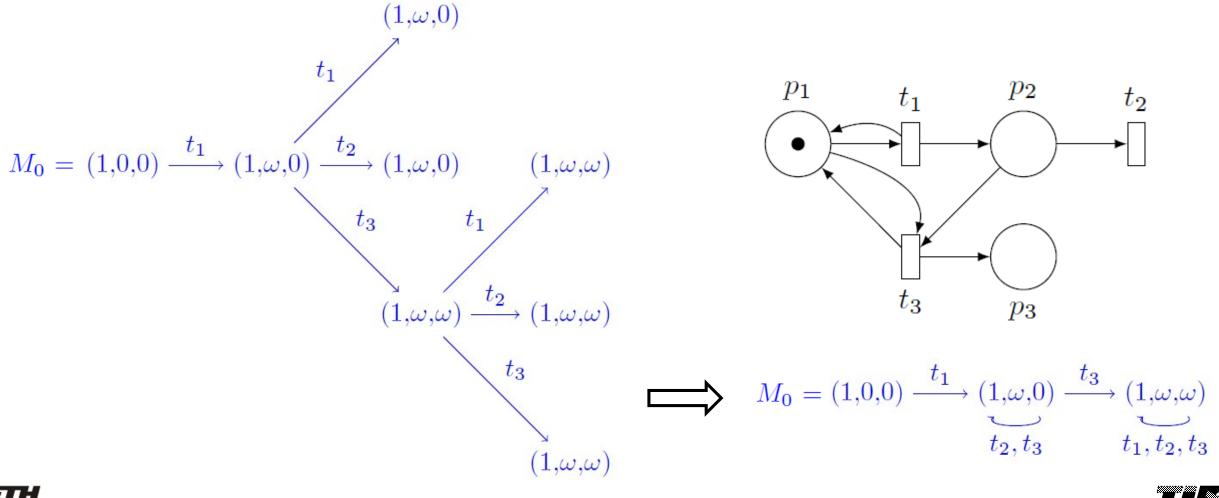


Technische Informatik und Kommunikationsnetze

Computer Engineering and Networks



b) Coverability graph



Technische Informatik und Kommunikationsnetze

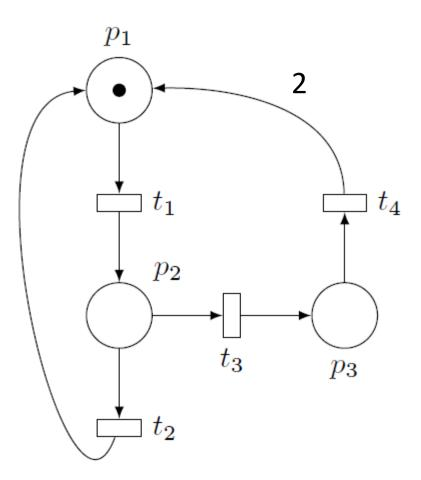
Computer Engineering and Networks

6 Reachability Analysis for Petri Nets

- a) Not feasible in general because infinite number of states
 - → When do we stop if looking for a non-reachable marking? Coverability? Always finite!
 - \rightarrow Can only prove non-reachability in the general case.
- b) Is s = (101, 99, 4) reachable? \rightarrow Start with necessary condition using the incidence matrix: $\exists F, s = s_0 + A \cdot F$?

Eidgenössische Techn Swiss Federal Institut

$$\mathbf{A} = \begin{pmatrix} -1 & 1 & 0 & 2\\ 1 & -1 & -1 & 0\\ 0 & 0 & 1 & -1 \end{pmatrix}$$
$$\begin{pmatrix} -1 & 1 & 0 & 2\\ 1 & -1 & -1 & 0\\ 0 & 0 & 1 & -1 \end{pmatrix} \cdot \begin{pmatrix} f_1\\ f_2\\ f_3\\ f_4 \end{pmatrix} = \begin{pmatrix} 100\\ 99\\ 4 \end{pmatrix} = s - s_0$$



6 Reachability Analysis for Petri Nets

- b) Is s = (101, 99, 4) reachable?
 - → Start with necessary condition using the incidence matrix: $\exists F, s = s_0 + A \cdot F$?

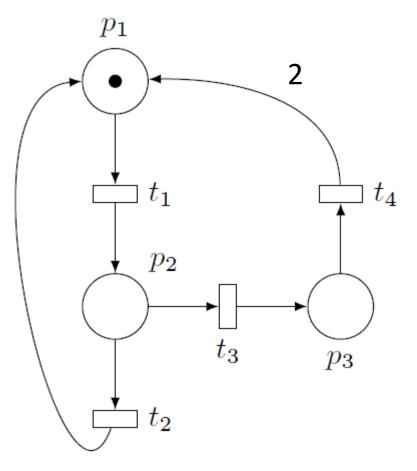
$$\begin{pmatrix} -1 & 1 & 0 & 2\\ 1 & -1 & -1 & 0\\ 0 & 0 & 1 & -1 \end{pmatrix} \cdot \begin{pmatrix} f_1\\ f_2\\ f_3\\ f_4 \end{pmatrix} = \begin{pmatrix} 100\\ 99\\ 4 \end{pmatrix} = s - s_0$$

No systematic approach... Look at the net and try it out.

$$F_1 = (203, 0, 203, 203) \Rightarrow s_1 = (204, 0, 0)$$

$$F_2 = (103, 0, 0, 0) \Rightarrow s_2 = (101, 103, 0)$$

$$F_3 = (0, 0, 4, 0) \Rightarrow s_3 = (101, 99, 4) = s$$



Crash course – Petri nets Introduction

See you next week!

